

# PROJECT CONCEPT NOTE

# CARBON OFFSET UNIT (CoU) PROJECT

Title: 4.2 MW Wind power project in Gujarat by Shabnam Petrofils Pvt. Ltd.

Version 1.0

Date 03/01/2022

First CoU Issuance Period: 6 years 8 months 15 days

Date: 15/04/2015 to 31/12/2021



# Project Concept Note (PCN) CARBON OFFSET UNIT (CoU) PROJECT

BASIC INFORMATION		
Title of the project activity	4.2 MW Wind power project in Gujarat	
Scale of the project activity	Small Scale	
Completion date of the PCN	03/01/2022	
Project participants	Creduce Technologies Private Limited (Representator) M/s Shabnam Petrofils Pvt. Ltd. (Developer)	
Host Party	India	
Applied methodologies and standardized baselines	Applied Baseline Methodology: AMS-I.D: "Grid connected renewable electricity generation", version 18	
	Standardized Methodology: Not Applicable.	
Sectoral scopes	01 Energy industries (Renewable/Non-Renewable Sources)	
Estimated amount of total GHG emission reductions	To be estimated during verification [An ex-ante estimate is 6954 CoUs per year]	

#### SECTION A. Description of project activity

# A.1. Purpose and general description of Carbon offset Unit (CoU) project activity >>

The proposed project tile under UCR is "4.2 MW Wind power project in Gujarat", which is a Wind Power project located in Porbandar and Kutch districts in the state of Gujarat (India). The project is an operational activity with continuous reduction of GHG, currently being applied under "Universe Carbon Registry" (UCR).

# Purpose of the project activity:

The project activity is a renewable power generation activity which incorporates installation and operation of 2 Wind Turbine Generators (WTGs) having capacity 2100 kW each manufactured and supplied by Suzlon Energy Limited with aggregated installed capacity of 4.2 MW in Village-Ratdi and Sukhpar (Sayndh) in district Porbandar and Kutch of the state of Gujarat in India. This project has been promoted by M/s Shabnam Petrofils Private Limited, who are in the field of spinning, weaving and finishing of textiles.

The WTGs under the project activity were commissioned on 15/04/2015 (2.1 MW in Porbandar District) and on 29/03/2016 (2.1MW in Kutch District). As per the ex-ante estimate, the project will generate approximately 7,726 MWh of electricity per annum. The net generated electricity from the project activity is being wheeled to manufacturing facility of PP in Gujarat for captive consumption through NEWNE grid as per wheeling agreement signed between Gujarat Energy Transmission Corporation Limited (GETCO) and PP. Through utilisation of renewable power at the manufacturing unit, the project activity would be displacing equivalent quantum of grid electricity resulting in emission reduction of 6,954 tCO<sub>2</sub> per annum. The project activity has been helping in greenhouse gas (GHG) emission reduction by using renewable resources (wind energy) for generating power which otherwise would have been generated using grid mix power plants, which is dominated by fossil fuel based thermal power plants.

The estimated annual average and the total CO<sub>2</sub>e emission reduction by the project activity is expected to be 6,954 tCO<sub>2</sub>e, whereas actual emission reduction achieved during the first CoU period shall be submitted as a part of first monitoring and verification.

Since the project activity generates electricity through wind energy, a clean renewable energy source it will not cause any negative impact on the environment and thereby contributes to climate change mitigation efforts.

#### **Project's Contribution to Sustainable Development**

This project is a greenfield activity where grid power is the baseline. Indian grid system has been predominantly dependent on power from fossil fuel powered plants. The renewable power generation is gradually contributing to the share of clean & green power in the grid, however, grid emission factor is still on higher side which defines grid as distinct baseline.

The Government of India has stipulated following indicators for sustainable development in the interim approval guidelines for such projects which are contributing to GHG mitigations. The Ministry of Environment, Forests & Climate Change, has stipulated economic, social, environment and technological well-being as the four indicators of sustainable development. It has been envisaged that the project shall contribute to sustainable development using the following ways:

**Social well-being:** The project would help in generating direct and indirect employment benefits accruing out of ancillary units for manufacturing towers for erection of the Wind Turbine Generator (WTG) and for maintenance during operation of the project activity. It will lead to development of infrastructure around the project area in terms of improved road network etc. and will also directly contribute to the development of renewable infrastructure in the region.

**Economic well-being:** The project is a clean technology investment decided based on carbon revenue support, which signifies flows of clean energy investments into the host country. The project activity requires temporary and permanent, skilled and semi-skilled manpower at the project location; this will create additional employment opportunities in the region. The generated electricity will be utilised for captive consumption, thereby reducing the demand from the grid. In addition, improvement in infrastructure will provide new opportunities for industries and economic activities to be setup in the area. Apart from getting better employment opportunities, the local people will get better prices for their land, thereby resulting in overall economic development.

<u>Technological well-being:</u> The project activity employs state of art technology i.e. 2 x 2.1 MW WTGs which has high power generation potential with optimised utilization of land. The successful operation of project activity would lead to promotion of this technology and would further push R&D efforts by technology providers to develop more efficient and better machinery in future. Hence, the project leads to technological well-being.

Environmental well-being: The project activity will generate power using zero emissions wind-based power generation facility which helps to reduce GHG emissions and specific pollutants like SOx, NOx, and SPM associated with the conventional thermal power generation facilities. The project utilizes wind energy for generating electricity which is a clean source of energy. The project activity will not generate any air pollution, water pollution or solid waste to the environment which otherwise would have been generated through fossil fuels. Thus, the project causes no negative impact on the surrounding environment contributing to environmental well-being.

#### With regards to ESG credentials:

At present specific ESG credentials have not been evaluated, however, the project essentially contributes to various indicators which can be considered under ESG credentials. Some of the examples are as follows:

#### **Under Environment:**

Environmental criteria may include a company's energy use, waste, pollution, natural resource conservation, and treatment of animals etc. For the project proponent, energy use pattern is now based on renewable energy due to the project and it also contributes to GHG emission reduction and conservation of depleting energy sources associated with the project baseline. Also, the criteria can be further evaluated on the basis of any environmental risks which the company might face and how those risks are being managed by the company. Here, as the power generation will be based on wind power, the risk of environmental concerns associated with non-renewable power generation and risk related to increasing cost of power etc. are now mitigated. Hence, project contributes to ESG credentials.

#### **Under Social:**

Social criteria reflect on the company's business relationships, qualitative employment, working conditions with regard to its employees' health and safety, interests of other stakeholders' etc. With respect to this project, the Project Proponent has robust policies in place to ensure equitable employment, health & safety measures, local jobs creation etc. Also, the organizational CSR activities directly support local stakeholders to ensure social sustainability. Thus, the project contributes to ESG credentials.

#### **Under Governance:**

Governance criteria relates to overall operational practices and accounting procedure of the organization. With respect to this project, the Project Proponent practices a good governance practice with transparency, accountability and adherence to local and national rules & regulations etc. This can be further referred from the company's annual report. Also, the project activity is a wind power project owned and managed by the proponent for which all required NOCs and approvals are received. The electricity generated from the project can be accurately monitored, recorded and further verified under the existing management practice of the company. Thus, the project and the proponent ensure good credentials under ESG.

# A.2 Do no harm or Impact test of the project activity>>

There was no harm identified form the project and hence no mitigations measures are applicable.

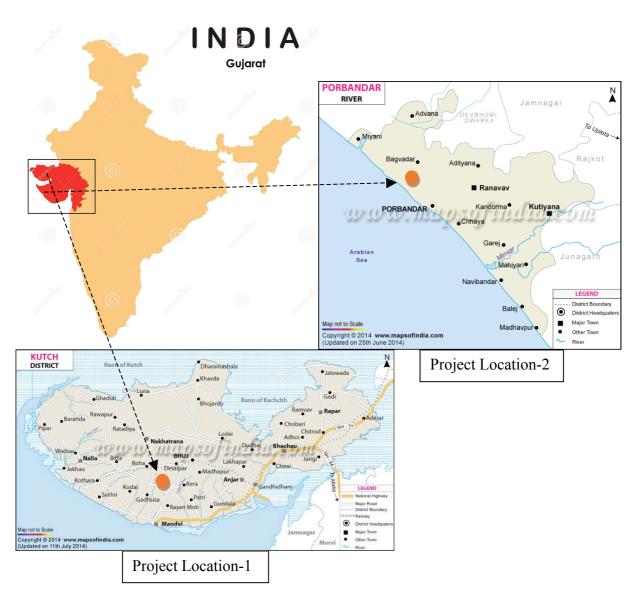
**Rational:** as per 'Central Pollution Control Board (Ministry of Environment & Forests, Govt. of India)', final document on revised classification of Industrial Sectors under Red, Orange, Green and White Categories (07/03/2016), it has been declared that wind project activity falls under the "White category". White Category projects/industries do not require any Environmental Clearance such as 'Consent to Operate' from PCB as such project does not lead to any negative environmental impacts. Additionally, as per Indian Regulation, Environmental and Social Impact Assessment is not required for Wind Projects.

Additionally, there are social, environmental, economic and technological benefits which contribute to sustainable development. The key details have been discussed in the previous section.

# A.3. Location of project activity >>

The project location is situated at village-Ratdi, District-Porbandar and village-Sukhpar(Sayndh), Dist. Kutch in the state of Gujarat. The nearest airport is in Ahmedabad. The project site is well connected by district and village roads to the nearest town. The geographic co-ordinates of the project locations have been provided below.

The representative location map is included below:



(Courtesy: google images, www.mapofindia.com)

# A.4. Technologies/measures >>

The proposed project activity is installation and operation of 2 Wind Turbine Generators (WTGs) having capacity 2100 kW manufactured and supplied by Suzlon Energy Limited with an aggregate installed capacity of 4.2 MW in the state of Gujarat state of India.

Technical details for two machines installed at Porbandar and Kutch with a capacity of 2,100 kW Machine manufactured by Suzlon Energy Limited are as follows:

Parameter	S97-90M (WTG ID No. SE	EL/2100/14-15/3542) Installed at Porbandar
Operating Data	Wind Class	IEC IIIA
	Rated Power	2,100kw
	Cut-in Wind Speed	3.5 m/s
	Rated Wind Speed	11 m/s
	Cut-out Wind Speed	20 m/s
Rotor	Rotor Diameter	97 m
	Swept Area	$7,386 \text{ m}^2$
Generator	Frequency	50 / 60 Hz
	Туре	Asynchronous 3 phase induction generator with slip ring operated with rotor circuit inverter system (DFIG)
Tower	hub Height	90 m
	Туре	Tubular Steel Tower / Hybrid Lattice - tubular
Blade	Suzlon Make	SB47
Parameter	S97-120M (WTG ID No. SEL/2100/2015-16/3756) Installed at Kutch	
Operating Data	Wind Class	IEC IIIA
	Rated Power	2,100kw
	Cut-in Wind Speed	3.5 m/s
	Rated Wind Speed	11 m/s
	Cut-out Wind Speed	20 m/s
Rotor	Rotor Diameter	97 m
	Swept Area	7,386 m <sup>2</sup>

Generator	Frequency	50 / 60 Hz
	Туре	Asynchronous 3 phase induction generator with slip ring operated with rotor circuit inverter system (DFIG)
Tower	hub Height	120 m
	Туре	Tubular Steel Tower / Hybrid Lattice - tubular
Blade	Suzlon Make	SB47

Apart from the above technical specification of WTGs, the connectivity of all the WTGs is to a central Monitoring Station (CMS) through high speed WLAN modem or fibre optic cable which helps in providing real time status of the turbine at CMS with easy GUI (Graphical User Interface) and ability to monitor the functioning of the turbine from CMS.

A Supervisory Control & Data Acquisition System (SCADA) provides a graphical representation of data providing ease to understand the behaviour of WTG, long time data storage facility, access to daily generation report and power curve related information & helps to analyze the problem with graphical tools offline as well as online. The other specifications include a safety system with instrumentation for tracking individual functions of the wind turbine generator. The life time of the WTG is 20 years as per manufacturer specifications.

In the absence of the project activity the equivalent amount of electricity imported from NEWNE grid would have been generated from the NEWNE grid, which is predominantly based on fossil fuels<sup>1</sup>, hence baseline scenario of the project activity is the grid-based electricity system, which is also the pre-project scenario.

# A.5. Parties and project participants >>

Party (Host)	Participants
India	Creduce Technologies Private Limited (Representator)
	Contact person: Shailendra Singh Rao Mobile: +91 9016850742, 9601378723 Address: 2-O-13,14 Housing Board Colony, Banswara, Rajasthan - 327001, India
	Shabanam Petrofils Private Limited (Developer) Address: 412, Jolly Plaza, Opp. Athwagate Police Chowky, Surat, Gujarat – 395003, India

-

<sup>1</sup> http://www.cea.nic.in/executive\_summary.html

#### A.6. Baseline Emissions>>

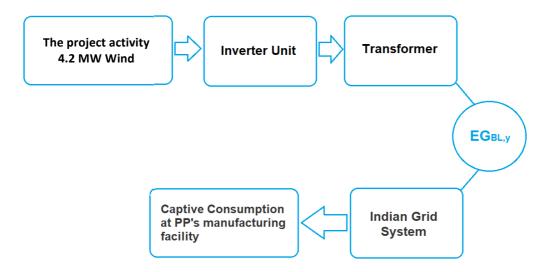
The baseline scenario identified at the PCN stage of the project activity is:

• Grid

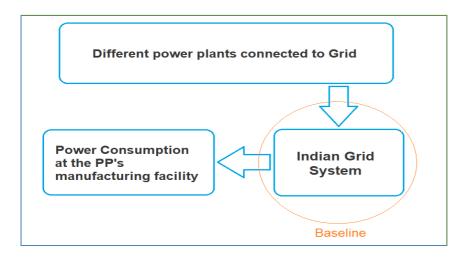
In the absence of the project activity, the equivalent amount of electricity would have been imported from the regional grid (which is connected to the unified Indian Grid system (NEWNE Grid)), which is carbon intensive due to predominantly sourced from fossil fuel-based power plants. Hence, baseline scenario of the project activity is the grid-based electricity system, which is also the preproject scenario.

Schematic diagram showing the baseline scenario:

# **Project Scenario:**



#### **Baseline Scenario:**



#### A.7. Debundling>>

This project activity is not a debundled component of a larger project activity.

© Universal CO2 Emission And Offset Registry Private Ltd

# SECTION B. Application of methodologies and standardized baselines

# B.1. References to methodologies and standardized baselines >>

#### **SECTORAL SCOPE:**

01, Energy industries (Renewable/Non-renewable sources)

#### TYPE:

I - Renewable Energy Projects

#### **CATEGORY:**

AMS. I.D. (Title: "Grid connected renewable electricity generation", version 18)

# B.2. Applicability of methodologies and standardized baselines >>

The project activity involves generation of grid connected electricity from the construction and operation of a new wind power based power project for captive consumption of the power at the PP's facility. The project activity has installed capacity of 4.2 MW which will qualify for a small scale project activity under Type-I of the Small Scale methodology. The project status is corresponding to the methodology AMS-I.D., version 18 and applicability of methodology is discussed below:

1. This methodology comprises renewable energy	The project activity is a Renewable
generation units, such as photovoltaic, hydro, tidal/wave, wind, geothermal and renewable biomass:  (a) Supplying electricity to a national or a regional grid; or	Energy Project i.e. wind power project for captive consumption which falls under applicability criteria option 1 (a) i.e., "Supplying electricity to a national or a regional grid"
(b) Supplying electricity to an identified consumer facility via national/regional grid through a contractual arrangement such as wheeling.	Hence the project activity meets the given applicability criterion as well as satisfies the applicability illustration mentioned in Appendix of AMS-ID Table 1 – Scope of AMS-I.D. version 18.
<ul> <li>2. This methodology is applicable to project activities that:</li> <li>(a) Install a Greenfield plant;</li> <li>(b) Involve a capacity addition in (an) existing plant(s);</li> <li>(c) Involve a retrofit of (an) existing plant(s);</li> <li>(d) Involve a rehabilitation of (an) existing plant(s)/unit(s); or</li> <li>(e) Involve a replacement of (an) existing plant(s).</li> </ul>	is applicable as project is a Greenfield plant /unit. Hence the project activity meets the given applicability criterion.
<ol> <li>Hydro power plants with reservoirs that satisfy at least one of the following conditions are eligible to apply this methodology:         <ul> <li>(a) The project activity is implemented in</li> </ul> </li> </ol>	The project activity involves installation of Wind Turbine Generators (WTGs), hence, this criterion is not applicable.

existing reservoir, with no change in the volume of the reservoir; or (b) The project activity is implemented in existing reservoir, where the volume of the reservoir(s) is increased and the power density as per definitions given in the project emissions section, is greater than 4 W/m<sup>2</sup> (c) (c) The project activity results in new reservoirs and the power density of the power plant, as per definitions given in the project emissions section, is greater than 4 W/m2 4. If the new unit has both renewable and non-The proposed project is 4.2 MW Wind renewable components (e.g. a wind/diesel unit), power project, i.e. only component is the eligibility limit of 15 MW for a small-scale renewable power project below 15MW, CDM project activity applies only to the thus the criterion is not applicable to this renewable component. If the new unit co-fires project activity. fossil fuel, the capacity of the entire unit shall not exceed the limit of 15 MW. 5. Combined heat and power (co-generation) systems The project is w wind power project and are not eligible under this category thus the criterion is not applicable to this project activity. 6. In the case of project activities that involve the The proposed project is a greenfield 4.2 capacity addition of renewable energy generation MW wind power project, i.e. only units at an existing renewable power generation component is renewable power project facility, the added capacity of the units added by below 15 MW, thus the criterion is not the project should be lower than 15 MW and applicable to this project activity. should be physically distinct 1 from the existing units. 7. In the case of retrofit, rehabilitation The proposed project is a greenfield 4.2 replacement, to qualify as a small-scale project, MW wind power project, i.e. only component is renewable power project the total output of the retrofitted, rehabilitated or below 15 MW, thus the criterion is not replacement power plant/unit shall not exceed the limit of 15 MW. applicable to this project activity. 8. In the case of landfill gas, waste gas, wastewater The proposed project is a greenfield 4.2 MW wind power project, hence, this treatment and agro-industries projects, recovered methane emissions are eligible under a relevant criterion is not applicable to this project Type III category. If the recovered methane is activity. used for electricity generation for supply to a grid, then the baseline for the electricity component shall be in accordance with procedure prescribed under this methodology. If the recovered methane is used for heat generation or cogeneration other applicable Type-I methodologies such as "AMS-I.C.: Thermal energy production with or without electricity" shall be explored. 9. In case biomass is sourced from dedicated Not biomass is involved, the project is plantations, the applicability criteria in the tool only a wind power project and thus the

criterion is not applicable to this project

activity.

shall apply.

"Project emissions from cultivation of biomass"

# **B.3.** Applicability of double counting emission reductions >>

There is no double accounting of emission reductions in the project activity due to the following reasons:

- Project is uniquely identifiable based on its location coordinates,
- Project has dedicated commissioning certificate and connection point,
- Project is associated with energy meters which are dedicated to the consumption point for project developer

# B.4. Project boundary, sources and greenhouse gases (GHGs)>>

As per applicable methodology AMS-I.D. Version 18, "The spatial extent of the project boundary includes the project power plant and all power plants connected physically to the electricity system that the project power plant is connected to."

Thus, the project boundary includes the Wind Turbine Generators (WTGs) and the Indian grid system.

Source		Gas	Included?	Justification/Explanation
	Grid connected	CO <sub>2</sub>	Yes	Main emission source
ine		CH <sub>4</sub>	No	Minor emission source
Baseline	electricity	N <sub>2</sub> O	No	Minor emission source
В	generation	Other	No	No other GHG emissions were emitted from the project
	Greenfield	$CO_2$	No	No CO <sub>2</sub> emissions are emitted from the project
Project	Wind Power Project	CH <sub>4</sub>	No	Project activity does not emit CH <sub>4</sub>
		N <sub>2</sub> O	No	Project activity does not emit N <sub>2</sub> O
	Activity	Other	No	No other emissions are emitted from the project

# **B.5.** Establishment and description of baseline scenario >>

This section provides details of emission displacement rates/coefficients/factors established by the applicable methodology selected for the project.

As per the approved consolidated methodology AMS-I.D. Version 18, if the project activity is the installation of a new grid-connected renewable power plant/unit, the baseline scenario is the following:

"The baseline scenario is that the electricity delivered to the grid by the project activity would have otherwise been generated by the operation of grid-connected power plants and by the addition of new generation sources into the grid".

The project activity involves setting up of a new wind power plant to harness the green power from wind energy and to use for captive purpose via grid interface through wheeling arrangement. In the absence of the project activity, the equivalent amount of power would have been supplied by the Indian grid, which is fed mainly by fossil fuel fired plants. The power produced at grid from the other conventional sources which are predominantly fossil fuel based. Hence, the baseline for the project activity is the equivalent amount of power produced at the Indian grid.

A "grid emission factor" refers to a CO<sub>2</sub> emission factor (tCO<sub>2</sub>/MWh) which will be associated with each unit of electricity provided by an electricity system. The UCR recommends an emission factor of 0.9 tCO<sub>2</sub>/MWh for the 2014- 2020 years as a fairly conservative estimate for Indian projects not previously verified under any GHG program. Also, for the vintage 2021, the combined margin emission factor calculated from CEA database in India results into higher emission than the default value. Hence, the same emission factor has been considered to calculate the emission reduction under conservative approach.

#### **Net GHG Emission Reductions and Removals**

Thus,  $ER_y = BE_y - PE_y - LE_y$ Where:

 $ER_y$  = Emission reductions in year y (tCO<sub>2</sub>/y)

 $BE_y$  = Baseline Emissions in year y (t  $CO_2/y$ )

 $PE_y$  = Project emissions in year y (tCO<sub>2</sub>/y)

 $LE_y$  = Leakage emissions in year y (tCO<sub>2</sub>/y)

#### **Baseline Emissions**

Baseline emissions include only CO<sub>2</sub> emissions from electricity generation in power plants that are displaced due to the project activity. The methodology assumes that all project electricity generation above baseline levels would have been generated by existing grid-connected power plants and the addition of new grid-connected power plants. The baseline emissions are to be calculated as follows:

$$BE_{\nu} = EG_{PI,\nu} \times EF_{grid,\nu}$$

$BE_y$	=	Baseline emissions in year y (t CO <sub>2</sub> )
$EG_{PJ,y}$	=	Quantity of net electricity generation that is produced and fed into the grid as a
		result of the implementation of the CDM project activity in year y (MWh)
$EF_{grid,y}$	=	UCR recommended emission factor of 0.9 tCO <sub>2</sub> /MWh has been considered.
		(Reference: General Project Eligibility Criteria and Guidance, UCR Standard,
		page 4)

# **Project Emissions**

As per AMS-I.D. version-18, only emission associated with the fossil fuel combustion, emission from operation of geo-thermal power plants due to release of non-condensable gases, emission from water reservoir of Hydro should be accounted for the project emission. Since the project activity is a wind power project, project emission for renewable energy plant is nil.

Thus, PEy = 0.

#### Leakage

As per paragraph 22 of AMS-I.D. version-18, 'If the energy generating equipment is transferred from another activity, leakage is to be considered.' In the project activity, there is no transfer of energy generating equipment and therefore the leakage from the project activity is considered as zero.

# Hence, LEy= 0

The actual emission reduction achieved during the first CoU period shall be submitted as a part of first monitoring and verification. However, for the purpose of an ex-ante estimation, following calculation has been submitted:

Estimated annual baseline emission reductions (BEy)

- = 7,726 MWh/year \*0.9 tCO2/MWh
- = 6,953 tCO2/year (i.e. 6,953 CoUs/year)

# **B.6. Prior History>>**

The project activity is a bundle of wind machines. Following are the key details under the prior history of the project:

(a) The project was not applied under any other GHG mechanism. Hence project will not cause double accounting of carbon credits (i.e. COUs).

# B.7. Changes to start date of crediting period >>

The crediting period under UCR has been considered from the date of commissioning of the project i.e 15/04/2015 for Porbandar and 29/03/2016 for Kutch.

# B.8. Permanent changes from PCN monitoring plan, applied methodology or applied standardized baseline >>

Not applicable.

# **B.9.** Monitoring period number and duration>>

First Issuance Period for Porbandar site: 6 years, 8 months 15 days -15/04/2015 to 31/12/2021 (inclusive of both dates).

First Issuance Period for Kutch site: 5 years, 9 months 2 days -29/03/2016 to 31/12/2021 (inclusive of both dates).

# **B.8.** Monitoring plan>>

# Data and Parameters available at validation (ex-ante values):

Data / Parameter	UCR recommended emission factor
Data unit	tCO <sub>2</sub> /MWh
Description	A "grid emission factor" refers to a CO <sub>2</sub> emission factor (tCO <sub>2</sub> /MWh) which will be associated with each unit of electricity provided by an electricity system. The UCR recommends an emission factor of 0.9 tCO <sub>2</sub> /MWh for the 2014- 2020 years as a fairly conservative estimate for Indian projects not previously verified under any GHG program. Hence, the same emission factor has been considered to calculate the emission reduction under conservative approach.
Source of data	https://a23e347601d72166dcd6- 16da518ed3035d35cf0439f1cdf449c9.ssl.cf2.rackcdn.com//Documents /UCRStandardNov2021updatedVer2_301121081557551620.pdf
Value applied	0.9
Measurement methods and procedures	-
Monitoring frequency	Ex-ante fixed parameter
Purpose of Data	For the calculation of Emission Factor of the grid
Additional Comment	The combined margin emission factor as per CEA database (current version 16, Year 2021) results into higher emission factor. Hence for 2021 vintage UCR default emission factor remains conservative.

# Data and Parameters to be monitored (ex-post monitoring values):

Data / Parameter	EG <sub>PJ,facility, v</sub>	
Data unit	MWh	
Description	Net electricity supplied to the NEWNE grid facility by the project	
	activity	
Source of data	Share certificate issued by GETCO (Gujarat Energy Transmission	
	Corporation Limited)	
Measurement	Data Type: Measured	
procedures (if any):	Monitoring equipment: Energy Meters are used for monitoring	
	Archiving Policy: Electronic	
	Calibration frequency: Once in 5 years (considered as per provision of	
	CEA India).	
	The net electricity generated by the project activity will be calculated	
	from net electricity supplied to grid from the share certificate issued by	
	state utility (currently GETCO) on monthly basis for respective WTGs.	
	The amount of energy supplied by the WTGs are continuously	
	monitored and recorded once a month. The same can be cross-checked	
	from the State utility website which is publicly available.	
Measurement Frequency:	Monthly	
Value applied:	7,726 (Ex-ante estimate)	

QA/QC procedures applied:	Continuous monitoring, hourly measurement monthly recording. Tri-vector (TVM)/ABT energy meters with accuracy class 0.2s
Purpose of data:	The Data/Parameter is required to calculate the baseline emission.
Any comment:	Data will be archived electronically for a period of 36 months beyond the end of crediting period.  Since the renewable power generated from the project is used for
	Since the renewable power generated from the project is used for captive consumption via wheeling, hence during the monitoring and verification the provision of the wheeling agreement may be referred.